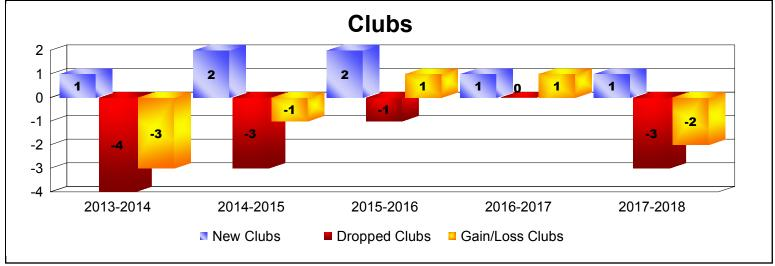
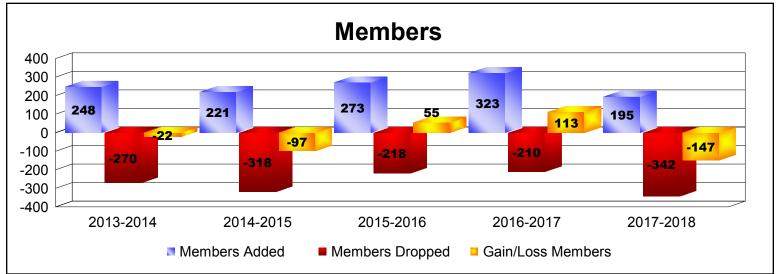
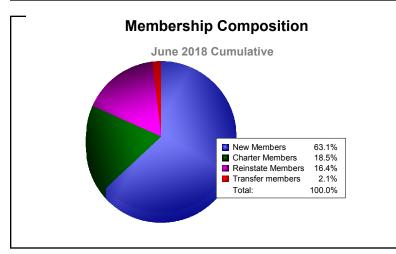
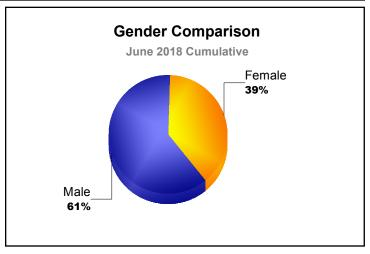
District LD 1 As of June 2018 Cumulative

Year	New Clubs	Dropped Clubs	Gain/ Loss Clubs	New Members	Charter Members	Reinstate Members	Transfer Members	Total Member Added	Total Members Dropped	Gain/ Loss Members
2013-2014	1	-4	-3	199	41	7	1	248	-270	-22
2014-2015	2	-3	-1	166	49	4	2	221	-318	-97
2015-2016	2	-1	1	208	56	7	2	273	-218	55
2016-2017	1	0	1	289	29	3	2	323	-210	113
2017-2018	1	-3	-2	123	36	32	4	195	-342	-147
Average	1	-2	-1	197	42	11	2	252	-272	-20









MBR0065 Page 1 of 1 8/27/2018 9:21:55AM